Student Handbook

Glasgow UWS Paisley 2023

Paisley Teaching Block



St. Andrew's College

Common Space

Language schools Live the Language





f 🗵 🖸 www.standrewscollege.com



Contents

Section	Page	Excursions	14
Introduction	03	Sample Two Week Programme	15
Campus Staff	04	Rules & Regulations	16
Senior Staff	05	Positive Behaviour Policy	17
Campus Information	06	Online Safety	18
Campus Facilities	07	Complaints & Abusive	19
Care & Welfare	08	Behaviour	
Welfare Coordinator	09	British Culture	20-21
Your English Lessons	10	NHS	22
Teaching & Learning	11	Religion	22
Your Student Diary	12	Emergencies & Fire	23
Activities	13		





Introduction

St Andrew's College Language Schools welcomes students from all cultures and backgrounds and we take pride in our efforts to create an educational and social atmosphere which is inclusive of everyone, regardless of race, religion, gender or sexual orientation. St Andrew's College Language Schools promote good race relations and support practices which ensure equal opportunities for students. Our overall aim is to fully understand and meet the needs of all students. Please take time to read this handbook and we hope that you will have an enjoyable experience 'Living the Language' at St Andrew's College Language Schools.



Simon McMillan Managing Director

"Our promise is to enable all students who study with St Andrew's College Language Schools Ltd to "Live the Language" during their stay in the friendly, cultural and beautiful places of Britain and to ensure a safe and quality learning experience that will be remembered for a lifetime."

Paisley

- Situated on the outskirts of the city centre of Glasgow
- It is one of Scotland's most iconic towns
- It has a rich history and is famous for being the home of the Paisley Pattern - an iconic print worn by everyone from Queen Victoria to The Beatles
- Paisley is only 10 miles from Glasgow city centre


Glasgow UWS Paisley

Our campus is based at UWS Paisley university and has:

- State of the art facilities
- Free WiFi
- Modern accommodation with single en-suite bedrooms
- A safe and secure environment with 24hr security presence, CCTV and secure access entry systems

Travel and Transport

- The campus is within easy reach of Paisley town centre by foot, and the city centre of Glasgow by public transport
- Trips into Glasgow, Edinburgh and Loch Lomond on the excursion programme will be by private bus





Campus Staff

These are some of the important people you will meet and work with every day.

You can contact them 24 hours a day by telephone.

They want to make sure your stay at St Andrew's College Language Schools is very safe and enjoyable!

Centre Manager	+44 (0) 7708390726
Activity and Excursion Manager	+44 (0) 7707261734
Activity and Excursion Manager	+44 (0) 7541293125
Welfare Coordinator	+44 (0) 7708390731
Welfare Coordinator	+44 (0) 7845028597

Staff Roles

The Centre Manager looks after of all aspects of the campus, managing staff, planning and solving problems quickly and helpfully.

The Activity & Excursion Managers plan and organise the activity and excursion programme and manage the Activity Leaders.

The Welfare Coordinator is there to look after the 'welfare' of all our students including individual students (students without a group leader). They will be friendly and check that you are happy, healthy and safe.

Activity Leaders look after you during activities and excursions. They will be wearing purple t-shirts.

The Director of Studies will organise your English level test, English timetable, classes and certificates.

The English Language Teachers will teach you during your English classes.

All St Andrew's College Language Schools staff will wear a white lanyard (ID) with their name on it.

All non-academic staff will also wear purple t-shirts.







Senior Staff

In addition to the staff on your campus there are also Senior Managers. You can contact the Senior Managers 24 hours a day. They are:

Simon McMillan	Managing Director	+44 (0) 7701022664
Elena Bueno Galán	Chief Executive Officer	+44 (0) 7885465905
Jamie Nolan	Director of Studies	+44 (0) 7738497793
Fraser Hutchison	Summer School Operations Manager: Scotland	+44 (0) 7738497709
Kieren Laverty	Summer School Senior Operations Coordinator: Scotland	+44 (0) 7708390713
Robyn Maxtone	Summer School Operations Coordinator: Scotland	+44 (0) 7708390714

Please say hello if you see them on your campus!



Simon McMillan Managing Director



Elena Bueno Galán Chief Executive Officer



Jamie Nolan Director of Studies



Fraser Hutchison Summer School Operations Manager: Scotland



Kieran Laverty Summer School Senior Operations Coordinator: Scotland



Robyn Maxtone Summer School Operations Coordinator: Scotland

Our Hope

You should always be happy in your English classes, activities, excursions and free time at St Andrew's College Language Schools. Our staff will be there to help you out!

All St Andrew's College Language Schools' staff are responsible for the welfare, safety and security of all students staying with us. They can give support, advice and help to all students and can be contacted 24 hours a day.

All staff have a duty of pastoral care and carry out this duty as it is described in the pastoral care policy. There will be a copy in the staff office which you can read at any time.



Campus Information

Eating

Where and When? *Times are approximate*

Breakfast: 07.30 - 08.30

Continental breakfast, fresh orange, tea and coffee.

Lunch: 12.30 - 13.45

Salad bar, main course, vegetables, fruit, dessert, water, tea and coffee.

Dinner 18.15 - 19.15

Salad Bar, main course, vegetables, fruit, dessert, water, tea and coffee.

The Dining Room is modern and well-appointed with inhouse catering.

There will be Activity Leaders helping at Breakfast, Lunch and Dinner.

- Students should carry their food on a tray
- Return trays to correct place when finished
- Please tidy up before you leave



Accommodation

You will stay in small flats (4-6 students) which have single en-suite bedrooms.

The flats have small kitchens, clean facilities and free WIFI. Every flat has a shared sitting

area where you can talk and relax with your friends.

Your safety is always very important. Paisley has a 24hr security presence, CCTV and secure access entry systems.



Damage Deposit

When you arrive you must pay \$40 or €50 because you might damage something or lose your room key.

You will get the money back when you leave if you

do not break/damage anything or lose your key. Please note that damages/key replacement costs may vary according to specific university policies.



Lunch

On full-day excursions you will get a packed lunch

Paisley Bedroom



Campus Facilities

Your Campus has the following Facilities which you can use...

- Common area
- Canteen
- Pool table



Internet Access (WIFI)

The WIFI network is on campus for you to use.

You can register/log-on online with your email address.

Choose the network on your device. On starting a browser, you will be asked to register for an account with Student.com or use your existing account if you are already a user of this service.

The internet service is secure and there is strict filtering in force for all internet use.

In addition, free internet can be used in many public places such as cafes and shops.


All internet and computer use on campus should be safe for your age.

Laundry Services

You will need to wash and dry your own clothes.

The laundry on campus can be found in the accommodation block.

The prices are approximately $2.70\ {\rm per}$ wash and $21.20\ {\rm per}\ dry.$





Care & Welfare

We want you to have an enjoyable and safe stay during your visit to the UK.

From before your arrival to when you leave, your safety and happiness are very important.

Before you arrive:

You will get an email with an E-Student Handbook (the same as this handbook).

When you arrive:

Our staff will meet you and tell you about...

- The campus rules and good • behaviour amongst students
- Fire procedures •
- Emergency numbers •
- Helpful tips and ideas for • staying safe in the UK

You'll meet:

- St Andrew's College staff our staff wear purple uniforms and white ID lanyards
- The Welfare Coordinator (the 'named' person on campus)
- First Aid staff

We'll give you:

- Your room key for • accommodation
- Your identity (ID) tags/lanyard, • with 24-hour emergency numbers

You must always wear this.

When you are here:

All our staff will be watching you and looking after you.

- During English lessons .
- During all activities and excursions .
- Sometimes your Group Leader will look after you too.











Accommodation



Canteen



Laundry



Staff Office



Meeting Points

Classrooms



Notice Boards



Shops

Lecture Theatres



ATM Cash Machine

We'll show you the important places on your campus. Watch and listen carefully!!



Welfare Coordinator

On every campus there is a Student Welfare Coordinator. This person will be friendly, approachable and well trained to help our students throughout their stay.

Individual students

- If you do not have a group/group leader you are an 'individual student'
- The Welfare Coordinator will look after you and check that you are making friends and are happy, healthy and safe

All students will have 24 hour, on campus, emergency assistance.

Additional Support

We can help you with:

- Medical matters
- Confidential counselling and support
- Advice on local religious and cultural organisations
- Communication with parents and group leaders
- Assistance with visa applications for our summer schools, and other things
- If you have any concerns speak to your Welfare Coordinator

If you need help, talk to us!



Childline

If you have a problem and do not want to speak to our staff, you can call Childline.

Childline is a charity in Britain. They can help all people aged under 19 in the UK with personal problems.

With big or small problems, they have trained counsellors who can support you. A counsellor is a person who can give advice on personal problems.

Childline is free, confidential (private) and available 24 hours.

Childline Number +44 (0) 800 1111

childline

ONLINE, ON THE PHONE, ANYTIME

Promote Core British Values

- Democracy
- The rule of law
- Individual liberty
- Respectful tolerance of different faiths or beliefs

HELP! What should I do?

Need Help? Talk to us!

If you need help, please talk to a member of staff at St Andrew's College Language Schools.

We want to help you!



Your English Lessons

Your English language classes/lessons are for young people aged between **11** and **18**.

There are 5 levels of English: CEFR Al+ to Cl+

First Lesson = Level Test

In the first lesson you will sit an English language level test. This will tell us which class will be best for you.



The English Lessons

- You will receive 30 hours of lessons
- You will have a short break between lessons
- There will be up to 15 students in your class
- Classrooms will be modern with WIFI, projectors or smart boards

*see campus programme



Final Lesson = Certificates

Before you go home, you will get a personal certificate. On the certificate will be:

- Your name
- Campus
- Dates of study
- CEFR level of your lessons and commitment to learning









Teaching & Learning

Your Teachers

Your English language teachers enjoy teaching young people and want to help you learn.

Your teachers will be:

- Friendly
- Helpful
- Knowledgeable

St. Andrew's College Language Schools' Book

You will get 2 books

- 1 x St Andrew's College Language Schools Student Diary
- 1x St Andrew's College Language Schools Student Book

Your Student Book is for:

• English lessons

After your course you can:

- Review vocabulary
- Remember lessons
- Complete any extra exercises
- Keep in touch with new friends (in English!)

Learning

You will:

- Learn general English through topics of interest to young people
- Take part in conversations and activities with other students, in group and pair work
- Practise new vocabulary and "use of English" through your student's book, student diary activities, and class projects
- Think about your learning through discussions, selfassessment and personal learning plans

Sometimes, your teacher will take you outside of the classroom for your lesson. This will help you to become more confident using everyday English and will help you learn about the UK.

The course structure of each level is at the front of your Student Book and on our website.







Your Student Diary is for:

- English Lessons
- Trips and excursions
- Campus information
- Names of staff
- Activities
- New vocabulary
- Your learning plan

On your first day

You will receive your Student Diary and you can write down any important information you hear about...

- Members of staff
- The campus
- Meal times
- The activity programme
- The trips you will go on

In class

You can also use your Student Diary in class to...

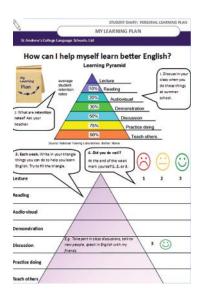
- Write new words/phrases
- Learn about your teachers and classmates
- See what you have learnt each week
- Complete class work

On trips

Remember to take your Student Diary with you to...

- Learn about the place you are going to
- Do activities at different places
- Write down where and when to meet the activity leader
- Record your memories

1	CAMP	US FACT FILE	
St Andrew's College I	anguage Schools Ltd		
	Campus Fac	t File	
MY CAMPUS			
Campus Name:			
CITY/TOWN & COUNTRY:			
FACILITIES (e.g. gym, card	uen):		
ACCOMMODATION:			
BREAKFAST TIME:	LUNCH TIME:	DINNER TIME:	
CLASS TIMES:	ACTIVITY TIMES:	TRIPS:	
THE IMPORTANT PEOP	LEON MY CAMPUS		
CENTRE MANAGER:			-
WELFARE COORDINATOR:			1233
ACTIVITY/EXCURSIONS MA	N4GER5:		103
ACTIVITY STAFF:			1
ACADEMIC MANAGERS:			2
reachers:			2
FIRST AID PERSON/PEOPL	EI .		First Ai
I know the name of my s I know the different faci	ummer school campus and I kno Ites on my campus.	w where it is,	
	important people on my campa	and throw what they do	•







Activities

Look for the weekly programme on the notice board for details of activities on offer and the location where the activity is taking place.

You will do many different types of sports and activities with St Andrews College Language Schools and you will be able to choose the activities that you want to do.

To choose your activity, just write your name on the activity sheet that you prefer.

- The activities at the Paisley campus will take place during every evening
- The activities are organised and supervised by our friendly Activity Leaders
- During the activities, you will meet new students and you can practise your English language skills

-	MAG	DAR MAKING	1	
ACTIN	VITY:	74 JULY 2018	and the second second	
ACT	- Innie	Tune 14100 Pm Counts		
	St. Andrew's College	Activity	DAMA	-
	COTTES CHOOLS	ACTIVITY:	KAIIF	1
-			Data: 274	JULY 2018
-	Name	St. Andrew's	Time Here	0000
	7110	MPn .	Activity Leader C.2 Location	SPHEE MEATAS
ACTIVITY	. / 01	NBA	Max Participarity 24	THE C THEATRE
ACTIVITY	Dete			
NV S	t. Andrew's Time			Age Group Leader
C	ollege Activ	trian -		16 Mally Weakby
240	NOUNCE SCHOOLS LOCAT	ACTIVITY: KUC		12 Modair Mindly
~	Max	Partic Partice (+KY	
	Name	St. Andrewie	Nane 2+4 37	W
1 Harry F		College	иле Эл4 Л те 14:00	XY 2018
nor gi	Potter			
2 Ventre	Langbettan		conty Leader ZAuger	der en a
2 Venile 2 Pedro	Longhettan Kanutet		cowty Leader ZAuge	
2 Nevrile 2 Pedro 4 Mateo	Langhettan Kamiret Capetani		conty Leader ZAuger	der en a
2 Nevrice 2 Pedro 4 Nates 8 Moria O	Longhettan Kamiret Capterni bloca Catzo	College A Language Schrools A Language Schrools A Language Schrools A Language Schrools A Language	conty Leader ZAuger	y put J HENDRAJON TS FIELD
2 Ventre 2 Pedro 4 Nates 8 Moria O 0 Maria O	Langhettan Kamiret Capetani	College Lungskar Schrots A T Romald Wienstey	ctivity Leader ZAuges ocation: S Pole 1 ax Participants: 24	Group Leader
2 Ventre 2 Ventre 2 Pedro 4 Nateo 6 Moria O 0 Annice 7	Longhettan Kamiret Capterni bloca Catzo	College LANGUAGE SCHOOLS AL MARKER SCHOOLS AL MARKER T Romald Waashog 2 Sanctroop Approximation	ctivity Leader ZAvags ocation: SPD-21 ax Participants: 24	Group Leader Remus Lupin
2 Ventre 2 Pedro 4 Nates 8 Moria O 0 Maria O	Longhettan Kamiret Capterni bloca Catzo	Encland Wessel	Contry Loader ZAvages coatios: SRDe1 ax Participants: 24 Age 16 /5	Group Leader Remus Lunpin C/BCCD
2 Ventre 2 Ventre 2 Pedro 4 Nateo 6 Moria O 0 Annice 7	Longhettan Kamiret Capterni bloca Catzo	Exercise Exercise in the second secon	Courty Loader CAuges Incation: SPDet 24 Participants: 24 Age 16 35	Group Leader Group Leader Remus Lupin C/Recca Sub (Trelan
2 Ventre 8 Pedro 4 Stateo 8 Mosia O 0 America 7 8	Longhettan Kamiret Capterni bloca Catzo	Consider Remote	metry Leader Zerages ocation S Poet 1 ax Participants: 24 Age 16 75 14	Group Leader Remain Lunpin Criteca Sup L Techaury Michael
2 Vennie 2 Pedro 4 Itatio 8 Maria O 0 Anora C 7 8	Longhettan Kamiret Capterni bloca Catzo	Exercise Exercise in the second secon	metry Leader 24 Auges sceature 5 Poet six Participante 24 Age 16 15	Group Leader Remus Lunpin C/BCCD
2 Vennie 2 Pedro 4 States 8 Maria O 0 Anwhic 7 8 9	Longhettan Kamiret Capterni bloca Catzo	Consider	metry Leader Arages ocation S Poet 1 at Participants 24	Group Leader Remain Lunpin Criteca Sup L Techaury Michael
2 Nerrie 3 Pedro 4 Natic 6 Maria O 0 Annalic 7 8 9 10 11	Longhettan Kamiret Capterni bloca Catzo	Consider Remote C	Control Leader Shares Sectors Shares	Group Leader Remain Lunpin Criteca Sup L Techaury Michael





In the evenings you will have the opportunity to participate in fun activities interacting with the rest of the students on campus. During these activities you will meet friends from different cultures, relax and, of course, practise your English.

Our activities and sports are carefully planned for all ages, abilities and interests.

Some examples of activities are:

- Football, and Basketball
- Badminton
- Cultural Walks
- Jewellery Making and Nail Art workshops
- Drama workshops





Excursions

You will go on full day excursions.

A very important part of visiting the UK is enjoying the culture, history and beauty of the country. Your excursion programme has been carefully planned so that you can see and learn about many new things.

Your Student Diary has information and activities about the places you will go to. The teachers and activity leaders will also help you with facts and information about your visits.

Safety on excursions

• When you travel by bus you must wear a seat belt and stay in your seat



- Always stay with 3 or more students
- Do not take anything from strangers
- Please listen carefully for all the meeting places and times



Your safety and security is very important and we will be looking after you on your excursions to check that you are safe, happy and learning about the UK.



Safety

- l. Walk on the pavement.
- 2. When crossing the road, look right/left right. (Cars drive on the left side in the UK).
- 3. Don't carry lots of money with you when you are out.
- 4. Look after your bag and jacket.
- 5. Walk away from difficult situations.
- 6. Be quick and careful using a mobile phone. Keep your phone safe.
- 7. Stay with your friends (groups of 3 or more).
- 8. Tell an adult where you are going.
- 9. Always wear your ID/lanyard. It has important contact information.
- 10. Wait in line (Queue).





Sample 2 Week Programme





Rules and Regulations



Be friendly and polite to all St. Andrew's College Language Schools staff, Campus Staff, Group Leaders and other students



Be on time for all classes, activities and excursions



Immediately tell a manager if something is lost or stolen



Alcohol is not allowed when you are with St Andrew's College Language Schools. Anyone student with alcohol will be disciplined in line with St. Andrew's College Language Schools' behaviour policy



Look after the campus buildings and all facilities. Look after the surroundings and environment



Common areas and kitchen areas in the accommodation should be kept clean and tidy at all times



Immediately talk to us about a personal accident, or if something is broken or not working



No smoking - smoking is not allowed on the campus or in the accommodation



Any person caught with any illegal drugs will be asked to leave St. Andrew's College Language Schools immediately



During meal times, canteen trays must be used at all times and should be cleared away



Be friendly and polite to local people and members of staff who live on campus



All students must be inside their accommodation by llpm. The campus must be quiet after llpm



Your campus has CCTV

Put rubbish and litter in bins and leave your room and accommodation clean and tidy



Positive Behaviour Policy

St Andrew's College Language Schools want all students to have a positive experience.

We will encourage and support good behaviour.

Aims

- To create an environment which encourages and supports good behaviour
- To define acceptable standards of behaviour
- To encourage consistency of response to both positive and negative behaviour
- To promote self-esteem, self-discipline and positive relationships
- To ensure that the St Andrew's College Language schools' expectations and strategies are widely known and understood by staff, students and group leaders
- To encourage everyone to follow this policy

Standards of Behaviour

In seeking to define acceptable standards of behaviour it is acknowledged that these are goals to be worked

towards rather than expectations which are either fulfilled or not. The students bring to our Language courses a wide variety of behaviour patterns based on differences in home values, attitudes and ethnicity.

St Andrew's College Language School staff must work towards standards of behaviour based on the basic principles of honesty, respect, consideration and responsibility. It follows that acceptable standards of behaviour are those which reflect these principles.







Online safety

Definition of cyberbullying

Cyberbullying is using the internet, email, online games or any digital technology to hurt someone else – such as name calling, spreading rumours, upsetting or humiliating someone else.

Reporting cyberbullying

If this happens to you or someone you know, please talk to the Welfare Coordinator or any other member of staff.



Keep safe by being careful not to give out personal information when you're chatting or posting online. Personal information includes your email address, phone number and password.

Meeting someone you have only been in touch with online can be dangerous. Only do so with your parents' or carers' permission and even then only when they can be present. Remember online friends are still strangers even if you have been talking to them for a long time.

Accepting emails, IM messages, or opening files, pictures or texts from people you don't know or trust can lead to problems - theymay contain viruses or nasty messages!

Someone online might lie about who they are and information on the internet may not be true. Always check information with other websites, books or someone who knows. If you like chatting online it's best to only chat to your real world friends and family.

Tell your parents, carer or a trusted adult if someone or something makes you feel uncomfortable or worried, or if you or someone you know is being bullied online.



Complaints

I am not happy with / I do not like ...

... my lessons, my accommodation, my activities or something at St Andrews's College etc.

What should I do?

1. A small problem

Talk to your Welfare Co-ordinator, Director of Studies or Centre Manager (on campus)

2. A big problem

a) Talk to the Director of Studies or Centre Manager (on campus)

b) Talk to the Managing Director, Simon McMillan: +44(0)7701022664 (off campus) c) Write an email to the Managing Director: Simon McMillan (off campus) simon.mcmillan@standrewscollege. com

3 Problem not solved

Ask for a meeting with the Managing Director: Simon McMillan: +44(0)7701022664 (off campus)

We want to help you!

ABUSIVE (Bad) BE			
	×	×	×
Shouting at people, getting angry.	Threatening people	Ignoring people	Teasing or laughing at people
×	×	×	×
Staring at people	Forcing someone to give you something.	Discriminating	Sending bad text messages or emails
×	×	×	×
Bribery	Gossiping or spreading rumours	Bullying	Fighting, hitting, punching.



British Culture

English Language

- The main language spoken throughout the UK is English
- Always try to speak in English
- Different people, from different places, may have different English accents
- If you do not understand what someone is saying to you, you can say "Could you say that again, please?Thank you!"
- People are usually happy to help and you will soon learn new phrases and expressions

Local Customs

There are very few customs that you need to know, but these might help you!

- Queue when waiting for a bus or for service in banks or shops
- Hold the door open for people
- Say "please" and "thank you" when you ask for something or get something
- It is polite to be on time for appointments or when meeting people. If you think you are going to be late, tell someone
- You must also tell someone if you cannot attend class or keep an appointment etc

Shopping

- Shops are usually open from Monday to Saturday, 09:00 to 17:30
- Many shops also open on Sundays
- Most supermarkets are open every day, until 20:00 or 21:00 on weekdays and Saturday evenings
- Some shops open late to 21:00 in the evenings

Money

UK Money in English (STERLING)

Pounds (£) and pence (p)?

£1 = 100p

Examples

£1.00 = one pound, a pound £5.00 = five pounds etc. 50p = fifty pence or fifty P £1.50 = one pound, fifty or one, fifty £25.99 = twenty-five pounds, ninety-nine or twenty-five, ninety-nine Notes and Coins

Coins = 1p, 2p, 5p, 10p, 20p 50p, £1 and £2 Notes = £1, £5, £10, £20, £50 and £100

Keep your money safe! Always have some money in your pocket, wallet, or purse!

Post

You can post letters and parcels.

Where?

In a Post box (letters and postcards) or a Post Office (letters and parcels)

How?

Letters: To post a letter you will need stamps. You can buy stamps in the Post Office or small shops.

Parcels: Take your parcel to the Post Office

- Give it to the assistant to weigh
- Pay the money

How much does it cost?

The cost of post is different for letters, parcels and where the parcel is going to.





Weather

Although the weather in the UK can change, between May and September it is usually warm and sunny and it might rain.

A good idea is to bring a waterproof jacket.

There will be many shops which sell clothes for all weather.



Mobile Phones

- You can buy a sim-card in many small shops and in Mobile Phone shops
- You can buy prepaid sim-cards (you pay first and then you use it) for local (in the UK) and international calls in most small shops
- UK local calls (in the UK) are cheaper between 18:00 and 06:00 Monday Friday and Saturday Sunday



Telephones/Landline

How do I use the UK phone numbers?

To call a UK telephone from outside the UK

0044* + (area code) (0) ____ + (number) ____

E.g. 0044* (0) 1292 826743

To call a UK telephone from inside the UK

(area code) 0 _ _ _ + (number) _ _ _ _ _

E.g. 01292 826743

How do I call my country?

To call your country

00 __** (0) _____ (area code) + _____ (number)

The UK country code = 0044





Electricity

UK electricity is 240 volts/50 cycles.

The UK uses 13-amp, square pin, fused plugs.

You can buy an adaptor at an electrical shop or a large department store.





Doctors, Dentists and The NHS (Natonal Health Sevice)

 \mbox{GP} (n) - (General Practitioner/Local Doctor/Doctor) for minor illness/injury

GP Surgery/Clinic (n) -The place a GP works

Treatment (n) Treat (v) - (Help & medicine for illness or injury)

Patient (n) - person who needs treatment for illness/ injury

Hospital (n) - Place for serious illness/injury

Ward (n) - Place in hospital where you stay (in bed)

Dentist (n) Dental (adj) - treatment for teeth

Optician (n) Optical (adj) - treatment for eyes/sight

Entitled (v) - can have/allowed something by law

 $\ensuremath{\text{Outpatent}}$ (n) - patent who has appointments with a doctor in a hospital

Students be entiled to some NHS treatment.

Only treatment given in an NHS Accident and Emergency department might be free of charge.

If the patient has to stay in hospital or given an outpatient appointment, you might have to pay.

GPs might agree to treat short-stay students for free, but this will usually be limited to emergency treatment that cannot be delayed until the student returns home.

What NHS services are provided free of charge?

If you are entitled to NHS treatment, the following services should be free.

- GP appointment (e.g. visiting a local doctor)
- Emergency and non-emergency treatment in a Hospital

What NHS services might I need to pay for?

Even if you are entitled to NHS treatment, there are some services you might need to pay for:

- Medicines prescribed by GP
- Dental treatment
- Optical treatment

Out of Hours Medical Advice

If you are ill and cannot wait until your GP surgery is open, contact NHS 24: 111 or www.nhs24.com

Doctors

Gorbals Health Centre, 45 Pine Pl, Glasgow G5 0BQ

Telephone: +44 (0) 1415318200

Nearest Hospital (Accident And Emergency)

Glasgow Royal Infirmary, 84 Castle St, Glasgow, G4 OSF Telephone: +44 (0) 1412114000

Dentist

Gorbals Dental Practice, 45 Pine Place, Glasgow, G5 0BQ



Telephone: +44 (0) 8443879797

Religion and Religious Services

There are many religions and faiths represented in the UK.

There are Protestant churches, Roman Catholic and Episcopal churches, Synagogues, Mosques, as well as Hindu and Sikh cen-tres of worship.

A prayer room can also be provided on campus for Muslim students.

Church of Scotland

Gorbals Parish Church, 1 Errol Gardens, Glasgow, G5 ORA

Telephone: +44 (0) 1414290253

Catholic Church

St Andrew's Cathedral, 196 Clyde Street, Glasgow, 51 4JY

Telephone: +44 (0) 1412042409

Other religious services may be near to your campus. Please ask us if you would like help. EMERGENCIES & HEALTH: Emi

POLICE

FRE BREADE

COAST GUARD



Fire

999

What to do, if you see a fire alarm.

3 things you must know:

- l. The nearest fire escape.
- 2. The nearest fire alarm.
- 3. The assembly point.

If you are a wheelchair user or have difficulty using the stairs:

l. Go to the nearest refuge area.

2. Use the telephone to let the control room know where you are.

3. Wait in the refuge area for further instructions.

What to do, if you see a fire:

- l. Turn on the nearest fire alarm and call 999.
- 2. Give the exact location of the fire.
- 3. Find the nearest fire exit.
- 4. Go to the assembly point.

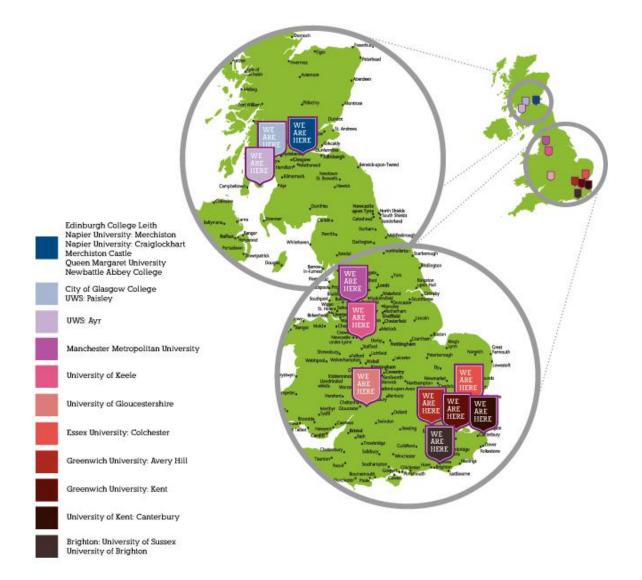


Accidents and First Aid

What should I do?

Please talk to a member of staff at St Andrew's College Language Schools.





Contact Us

For further information and bookings contact:

Simon McMillan - Managing Director

Email:	simon.mcmillan@standrewscollege.com
Mob:	+44 (0)7701 022 664
Tel:	+44 (0)1563 521 739

Elena Bueno Galan - CEO

Email: ebuenogalan@standrewscollege.com Mob: +44 (0) 7801 981 471







St Andrew's College Language Schools Ltd

Suite 421, The Pentagon Centre 36 Washington Street Glasgow G3 8AZ Scotland

+44 (0) 1412290963

info@standrewscollege.com

www.standrewscollege.com